
### **COLOR KEY** DAI STEFFL GALLERY **TYPICAL ART WALLS LIMITED USE** 1.\* 5' **UNAVAILABLE FOR INSTALL** 2. OUTLET **WINDOWS WINDOWS** 9'3" **WINDOW** 3. 7'10" 2 5. **GREAT** 6. 3 HALL BEAM **ELEVATOR** 7. 7 MOVEABLE **HALLWAY** 17'8" DOORS TO CEILING EILING 8. **WALLS TO STAIRS TOTAL MORRISON WIDTH** 9. **GALLERY INCLUDED** 10. 72' TOTAL LENGTH 10 \* ALL BUT WALL 1 **ARE BRICK WALLS BALCONY OVERLOOKING GREAT HALL (1 FLOOR DOWN)**



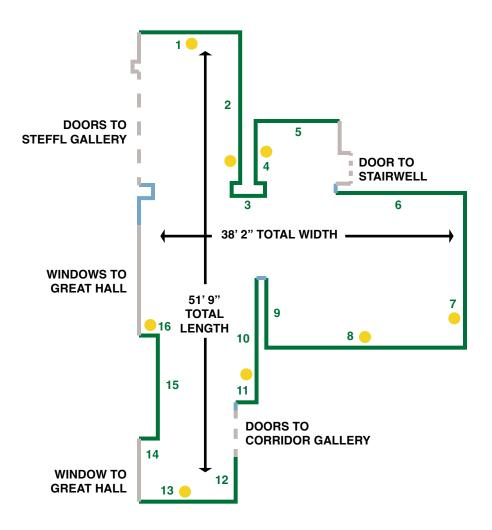
- TRACK LIGHTING RUNS LENGTHWISE
- VAULTED CEILING EXTENDS 2 STORIES ABOVE GALLERY FLOOR
- ELECTRIC OUTLETS NOT AVAILABLE ON WALLS 1, 11, AND BALCONY
- CEILING BEAMS ARE WOODEN, SQUARE, APPROX 3' WIDE, CAN HANG WORK
- ACCESSIBLE BY ELEVATOR: DOOR 42" x 7"; INTERIOR 53" x 77" (ART MUST FIT)
- · CARPETED FLOOR
- STANDARD PAINT COLOR: CUSTOM CREAM

### DAI MORRISON GALLERY

# COLOR KEY TYPICAL ART WALLS LIMITED USE UNAVAILABLE FOR INSTALL OUTLET

13' 2" 15'3" 4' 10" 6' 10" 9' 7" 14' 11" 7. 16' 7" 22' 2" 9. 8' 14' 7" 10. 2' 11" 11. 4' 5" 12. 13. 12' 4' 5" 14. 9' 2" 15.

4' 4"

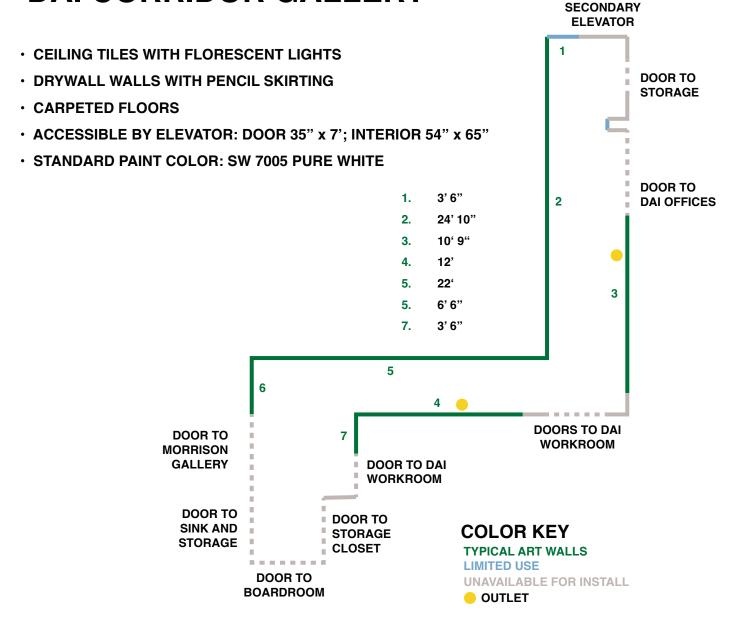


• CEILING: 15.5" WOOD BEAMS RUN LENGTHWISE EVERY 3.5'

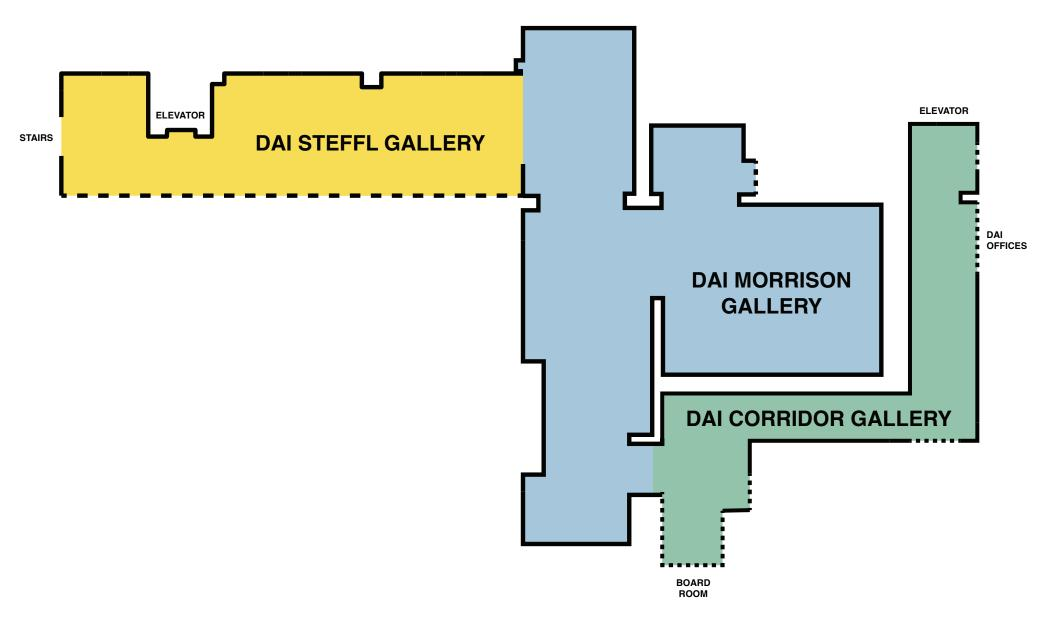
16.

- CEILING IN ALCOVE ABOVE WALLS 12, 13, 14 IS 9'
- VAULTED CEILING IN STAIRWELL (WALLS 4 & 5) BEGINS AT 9'8" ON WALL 5, EXTENDS TO 12'5"
- ACCESSIBLE BY 2 ELEVATORS (ART MUST FIT IN LARGER ELEVATOR: DOOR 42" x 7"; INTERIOR 53" x 77")
- · CARPETED FLOOR WITH RECESSED FLOOR SKIRTING
- · STANDARD PAINT COLOR: CUSTOM CREAM

### **DAI CORRIDOR GALLERY**



## **DULUTH ART INSTITUTE GALLERIES**



ST. LOUIS COUNTY DEPOT, 4th FLOOR